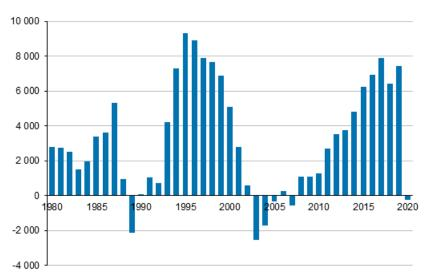
Statistics Finland

# Migration 2020

# Greater Helsinki lost population to other parts of Finland in 2020

According to Statistics Finland, the combined total net migration of municipalities in Greater Helsinki was 6,752 persons, under one half of the previous year's level. Total net migration includes migration gain from elsewhere in Finland and from abroad. In internal migration, migration in Greater Helsinki turned negative and migration loss was even historically high in Espoo.

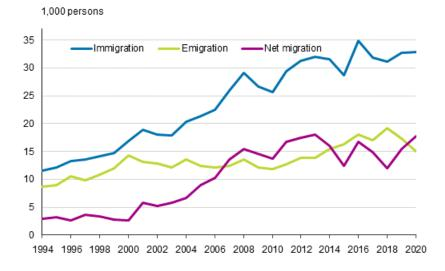


# Internal net migration of Greater Helsinki municipalities in 1980 to 2020

In 2020, the total net migration of the Greater Helsinki region was 6,752 persons, while in the previous year the region still received a migration gain of 13,867 persons. The gain from total net migration in Greater Helsinki was 8,297 persons for foreign-language speakers and the loss was 1,545 persons for those speaking national languages. Greater Helsinki lost 240 persons in internal migration. The internal migration loss of Greater Helsinki was caused entirely by those speaking national languages. The net migration of national language-speakers to Greater Helsinki was 2,129 moves negative, while the corresponding figure for foreign-language speakers was 1,889 positive.

# Finland's migration gain from abroad grew for the second year in a row

Finland's migration gain from abroad rose to 17,814 persons in 2020, from 15,495 persons in the previous year. The reason for the higher migration gain was especially a decrease in emigration. The number of emigrants from Finland was 15,084, which is over 2,000 fewer than in the previous year. A total of 32,898 persons moved from abroad to Finland, good 100 persons more than in the year before.



#### Migration between Finland and other countries 1994–2020

### Finnish citizens' return migration highest in at least 30 years

Finland's migration gain from foreign citizens was 16,705 persons, which is 94 per cent of Finland's total migration gain. After a long negative period, net immigration by Finnish citizens turned positive, 1,109 in 2020. Immigration by Finnish citizens rose by over one thousand to 9,638 moves and emigration declined by good one thousand to 8,529 moves in 2020. Immigration by Finnish citizens was highest in at least 30 years in 2020.

# Most of Finland's migration gain still came from those having moved from outside the EU

Finland's migration gain consisted mostly of persons having moved from outside the EU. In 2020, Finland's migration gain from outside the EU totalled 13,730 persons, having been over 14,000 in the previous year. Migration gain from EU countries grew from the previous year's close on 2,000 to 4,146 migrants.

The immigration gain was largest among Russian citizens, 1,855 immigrants, and second largest among Iraqi citizens, 1,189 immigrants. The third largest immigration gain came from Finnish citizens, especially due to the large return migration of Finnish citizens.

### Migration gain for regions from immigration

All regions received migration gain from international migration. Taking that into account, the number of regions with migration loss falls somewhat. The sum of net immigration and net internal migration was negative in seven regions.

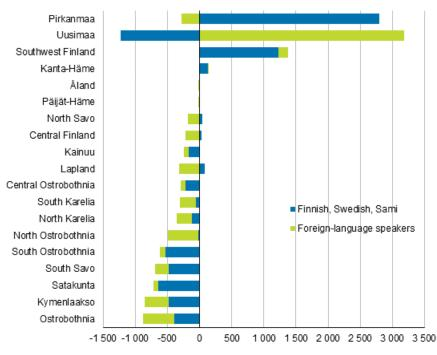
### Migration in Finland

Most migration gain for Pirkanmaa, biggest migration loss for Ostrobothnia

In 2020, the largest gain from internal migration was seen in Pirkanmaa, Uusimaa and Southwest Finland. Ostrobothnia, Kymenlaakso and Satakunta lost their population most to other parts of Finland through internal migration.

# Uusimaa suffered historical migration loss of those speaking national languages

The migration gain of the region of Uusimaa from the rest of Finland was 1,950 persons in 2020. Examined by native language, the region of Uusimaa's migration loss was over 1,200 persons speaking national languages. The migration gain for Uusimaa was nearly 3,200 persons from foreign-language speakers. During the past 30 years, Uusimaa has earlier lost national language speakers as migration loss only in 2003.



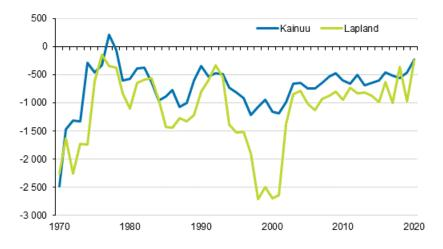
#### Internal net migration of regions by language in 2020

Pirkanmaa's migration gain from elsewhere in Finland was fully based on those speaking national languages as their native tongue, because for foreign-language speakers Pirkanmaa experienced migration loss to the rest of Finland.

# Kainuu and Lapland had the lowest migration losses in over 40 years

In 2020, the migration losses of the regions of Kainuu and Lapland to the rest of Finland were smallest in over 40 years. Lapland's migration loss was 239 persons to the rest of Finland. Lapland's migration loss to the rest of Finland was last lower than this in 1976.





For those speaking national languages, Lapland received migration gain for the first time in over 30 years. The migration loss of foreign-language speakers turned net migration to the rest of Finland negative.

## Tampere and Vantaa received the biggest migration gains

Tampere (2,094 persons) and Vantaa (1,039 persons) received the largest migration gain from intermunicipal migration. The migration gain of Tampere consisted of persons speaking national languages, while in Vantaa it concerned foreign-language speakers. Migration gains of over 600 persons were also received in Kuopio (678 persons), Turku (659 persons), Kaarina (630 persons) and Oulu (619 persons).

Around one municipality in three received migration gain from migration within Finland, while in 2019 only one municipality in six got migration gain.

# Helsinki and Espoo have the biggest internal migration losses

Migration losses from intermunicipal migration were biggest in Helsinki (1,044 persons) and Espoo (602 persons). In Espoo migration loss was biggest in over 70 years and in Helsinki since 2005. Espoo's migration loss consisted of persons speaking national languages, while in addition to that, Helsinki's migration loss was caused by foreign-language speakers. Migration losses were next biggest in Mikkeli (436), Kouvola (423) and Kotka (356 persons), which were the three biggest migration loss municipalities in 2019.

Examined in relative terms, migration loss was largest in the municipalities of Punkalaidun, Siikajoki and Siikainen.

# Contents

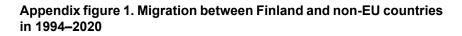
# Figures

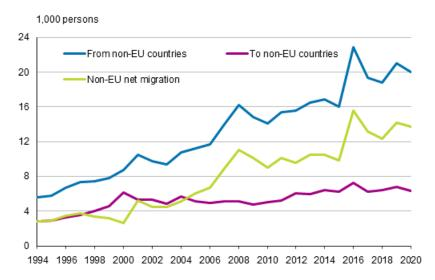
# Appendix figures

| Appendix figure 1. Migration between Finland and non-EU countries in 1994-2020               | 6 |
|--|---|
| Appendix figure 2. Net migration between regions by age and language 2020                    | 6 |
| Appendix figure 3. Excess of births, net immigration and increase of population in 1975–2020 | 7 |
|  |   |

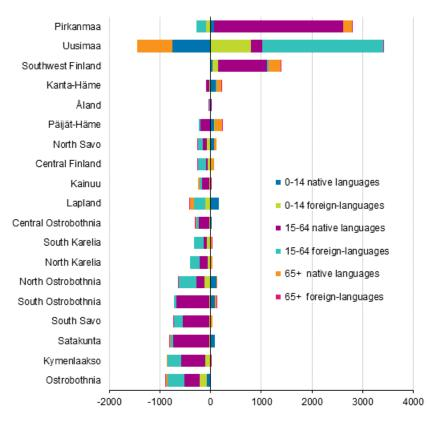
| Quality description, migration 2020 | .8 |
|-------------------------------------|----|
|-------------------------------------|----|

# Appendix figures

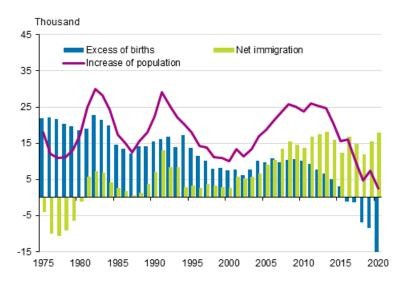




# Appendix figure 2. Net migration between regions by age and language 2020



# Appendix figure 3. Excess of births, net immigration and increase of population in 1975–2020



# Quality description, migration 2020

# 1. Relevance of statistical information

The main source used when producing Finnish population statistics is the Population Information System of the Digital and population data services agency (previous Population Register Centre). Changes in the data on the vital events of the resident population are updated into the Population Information System continuously by local population register authorities. From 1971 Statistics Finland has obtained population data from the Population Register Centre.

The last population registration was carried out in Finland on 1 January 1989. After that the Population Information System has been updated by notifications of changes. The data stored in the Population Information System are specified in the Population Information Act (11 June 1993/507).

Statistics Finland's function is to compile statistics on conditions in society (Statistics Finland Act of 24 January 1992/48). These also include demographic statistics.

In accordance with the Act on the Municipality of Domicile, the municipality of domicile and the place of residence of individuals are recorded in the Population Information System. The municipality in which a person lives or the one construed by the inhabitant as the municipality of domicile on the grounds of residence, family ties, livelihood or other equivalent circumstances, or to which the inhabitant has close links due to the aforementioned circumstances is deemed the municipality of domicile. (Act on the Municipality of Domicile, 201/1994.) The population registered in the Population Information System is divided into those present and those absent. Those present are permanent residents of Finland, either Finnish nationals or aliens. Those absent are Finnish nationals who when emigrating from the country have reported that they intend to be absent from Finland for more than one year, with the exception of Finnish nationals who are diplomats and those working in development co-operation (Act on the Municipality of Domicile, 201/1994.) Only changes in the population resident in Finland on 31 December are taken into account when compiling statistics on vital events. Persons moving to Finland from abroad are classified in the population statistics if the place of residence they have declared as their municipality of domicile is later confirmed as their place of residence.

#### Internal migration

Those changing place of domicile are expected within one week of the move to report on the change of address, specifying all family members involved in the move. The notice is delivered to the System of the Digital and population data services agency. The move is indicated as either a permanent or a temporary one, and once the System of the Digital and population data services agency receives the notice, it determines whether the nature of the move involves a permanent or temporary change of domicile. Since 1 June 1994, when the Act on the Municipality of Domicile (201/1994) came into effect, students moving due to their studies have had the right to register themselves as permanent residents in the municipality in which they study. If a person is placed for a long time in regular institutional or family care somewhere else as in his or her municipality of residence, his or her move could have been regarded as a permanent move since 2011 to the municipality where the activity unit of care is locating (1377/2010). Data on the change of dwelling and place of domicile are transferred in machine-language format to the Population Information System. (Population Data Act 507/1993 and amendment 202/1994; Act on the Municipality of Domicile 201/1994; Decree on the Municipality of Domicile 351/1994)

The effect of annexations has been taken into account in the statistics on the volume of migration in the years of 1987–2020. The effect of the change in the statistical period is illustrated below in connection with the description of the intra-municipal migration concept.

The propensity for internal migration, or the rate of internal migration, refers to the number of migrants per 1,000 of the mean population in the area of departure. The propensity for internal migration indicates the migrants per 1,000 of the mean population in the age group in question.

The coming into force of the Act on the Municipality of Domicile has increased with 10,000 moves the volume of intra-municipal migration yearly in 1994–2014.

#### Intra-municipal migration

Statistics Finland receives information on the changes in place of residence that involve a permanent change of domicile. These changes in domicile are classified at Statistics Finland into intra-municipal moves and inter-municipal moves. Intra-municipal moves consist of moves from one dwelling to another within the same municipality, with moves from one building or house to another forming a separate sub-category. Intra-municipal statistics dating to 1986 and earlier cover only moves from one building or house to another within the same municipality.

Until 1993, the concept of intra-municipal migration consisted of moves from one household-dwelling unit to another within the same municipality. Since 1994, intra-municipal moves from institutional household-dwelling units to private household-dwelling units and vice versa have been included in the data. Moves from a situation where there is no permanent dwelling to private household-dwellings and vice versa have been classified as intra-municipal migration since 1994. This change in the concept has resulted in an increase of about 6 per cent in the intra-municipal migration data.

When the data for 1993 were produced, the statistical period was also changed from the period of 2 January to 1 January into 1 January to 31 December because of the corresponding change in the Population Information System. In the transition year the statistical period fell one day short of one year (the effect being 11,000 cases of intra-municipal migration and 4,500 cases of inter-municipal migration).

#### Immigration and emigration

A Finnish citizen having entered the country must notify the Digital and population data services agency if his/her intended stay in the country exceeds three months. The Digital and population data services agency will update his/her data in the Population Information System (Act 661/2009). A foreign citizen may enter Finland provided he/she holds a required valid visa, residence permit or residence permit for an employed or self-employed person, unless he/she is an EU or EEA citizen or unless otherwise provided by an international agreement binding Finland (Aliens Act 301/2004). An EU or EEA citizen may stay in the country without a separate permit for three months, after which his/her stay in the country requires justifications and registration with the Digital and population data services agency. An intend of living at least a year in the country is a prerequisite for EU or EEA citizens to become registered as permanent residents in Finland. After a citizen of the third countries have travelled to Finland, his or her work or studies excluding some special cases must last or he or she must have job contracts of two years before he or she can get right to the municipality of domicile in Finland. (399/2007) The Digital and population data services agency enters the information about the domicile of a foreign citizen into the Population Information System if the person receives a municipality of domicile and a permanent place of residence in it in Finland as defined in the Act on the Municipality of Domicile (201/1994).

At a justified request, the information on a foreign citizen may also be entered after a short stay if he/she has, for example, a temporary place of residence in Finland as defined in the Act on the Municipality of Domicile and the entry is necessary for the realisation of rights related to employment or a similar circumstance (Act 661/2009). In statistics on population changes, a person's move into Finland from elsewhere is regarded as immigration only if a notation has been made into the Population Information System that he/she has received a permanent place of residence in Finland.

Persons emigrating from the country must submit a notice of change of address in the same way as persons who migrate within the country (Acts 661/2009, 201/1994). Persons who move to live abroad for more than one year are primarily regarded as emigrants. An exception to this are Finnish diplomats and persons working in development co-operation, etc. (Act on the Municipality of Domicile 201/1994).

When a person moves from one Nordic country to another, he/she must report his/her move to the local register authority of the country of entry, which will decide by practise of registration whether or not the person is registered as resident in the country of entry. The register authority of the country of entry informs the person concerned and the register authority of the country of exit about its decision. The date when the person has been entered into the local population register of the country of entry is recorded as the date of emigration in the population register of the country of exit (Act on the Municipality of Domicile 201/1994, Decree and International Treaty 96/2006).

# 2. Methodological description of survey

The main source used when producing Finnish population statistics is the Population Information System of the Digital and population data services agency. The Digital and population data services agency updates a Population Information System with information it gets from persons experiencing vital events and parishes of the Evangelical-Lutheran and Greek Orthodox churches. Hospitals send information of births and deaths in machine-language format to maintenance of Population Information System. The health care unit or the physician has to report the death to the Population Information System. Local courts take information of decisions of adoptions and divorces dealt in the court into the Population Information System. The Finnish Immigration Services decide mostly about the granting of Finnish citizenships (the Nationality Act 359/2003) and enters data about the decisions into the Population Information System. Statistics Finland receives the updated data on vital events in machine-language format on a weekly basis.

The deadline for delivering data to Statistics Finland on vital events in the statistical year is the end of January of the following year. The exception to this is the data on stillbirths, which were expected by the end of August. Data on population changes in statistical year delivered to Statistics Finland after this date are included in the data of the following year.

Statistics of population structure drops yearly a couple of thousands of records more compared to the figure of previous year from the data produced by Digital and population data services agency because there has not found signs of life for years in different registers of the persons of the records. Officially these persons belong to the permanent population of Finland. Statistics of migration has generated emigration records yearly of the majority of records dropped out of the data of population sructure in 2013-2020.

## 3. Correctness and accuracy of data

In general, the Population Information System of the Digital and population data services agency can be considered very exhaustive as regards persons. In order that a person obtains a personal identity code, he or she has to be registered in the Population Information System. It is practically very difficult to live in Finland without a personal identity code. A personal identity code is needed so that one can work legally, open a bank account, have dealings with authorities and so on. It can be safely assumed that Finland cannot have any substantial numbers of 'moonlighters' who receive their pay in cash for periods of over one year, for example.

After abolishment of yearly checking of domicile registers (January 1) in 1989 the Population Information System has been maintained only by notifications of changes to population information. Their correctness is determined by a reliability survey made on the addresses in the Population Information System.

The Digital and population data services agency charges Statistics Finland with the task of conducting yearly a sample survey on correctness of address information. Around 11,000 people are asked whether their address in the Population Information System is correct. In the 2012 survey, the address was correct for 98.9 per cent of the respondents.

# 4. Timeliness and promptness of published data

Final vital statistics are published yearly in April to May, except for those on stillbirths, which are released in September. Since 1999 the regional division used has been that of the first day of the following year. Thus the municipalities that unite on the first day of the new year are already combined in the statistics of the previous year. Information on the vital statistics of the united municipalities before the unification is available from 2003 onwards.

Preliminary statistics of population changes by municipality is released quarterly always at the end of the month following the previous quarter. Summary data of monthly population changes an population is released every month three weeks after the end the month. Preliminary population statistics by municipality are available by month. Monthly statistics of population changes is chargeable statistics and it is released monthly.

# 5. Accessibility and transparency/clarity of data

Basic population data are available in electronic form by municipality or with larger regional divisions than municipality in Statistics Finland's free Statistical Database 'StatFin' on the internet.

http://tilastokeskus.fi/tup/tilastotietokannat/index\_en.html

Population statistics from 1750 to 2000 have been digitised into PDF format in the National Library's Doria service.

Publications on Population structure in Doria (in Finnish)

Publications on Vital statistics in Doria (in Finnish)

Publications on Population censuses in Doria (in Finnish)

The chargeable information service contains more specified information about the population by sub-area of municipality, for example. More information about Statistics Finland's chargeable services is available at: <u>http://tilastokeskus.fi/tup/vaestotilastopalvelu/index.html</u> (in Finnish).

# 6. Comparability of statistics

Comparable regional vital statistics series are available free from 1987. The tables always indicate which regional division is used.

Vital statistics data on the numbers of births, deaths and marriages contracted are available from 1749 onwards. From 1773 there are data about mothers having given birth by five-year age group and from 1936 about all children born by age of mother. After the statistical revision of 1877 collection of data on deaths was started by one-year age group, which made it possible to begin calculation of accurate mortality and lifetime tables from the 1880s onwards. On account of this statistical revision, annual collection of data on migration and divorces was also started.

Compilation of statistics on immigrants based on lists of passports began in 1900 and continued until 1984. From 1945 there are data on the total volume of migration between Finland and foreign countries derived from statistical materials of other countries. The migration statistics between the Nordic Countries improved in 1969, when the so-called Inter-Nordic Migration Form was introduced. Production of statistics on migration outside the Nordic Countries improved further in 1985, when the obligation to notify was extended to emigrants.

The population time series in the free "StatFin" online service begin from the year 1980 or 1987. Vital statistics time series for the whole country is available from 1749.

### 7. Coherence and consistency/uniformity

Statistics Finland's other statistics use the data of demographic statistics as basic information on population. Consequently, Statistics Finland's other statistics correspond to demographic statistics.



Suomen virallinen tilasto Finlands officiella statistik Official Statistics of Finland

Population 2020

#### Inquiries

info@stat.fi www.stat.fi Source: Migration 2020. Statistics Finland

ISSN 1796-0479 = Official Statistics of Finland ISSN 1797-6782 (pdf)