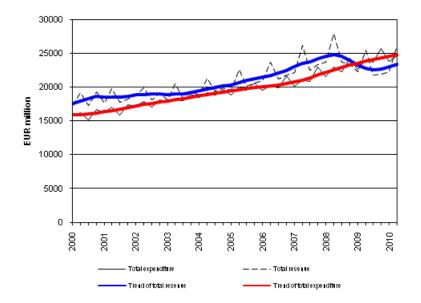
Suomen virallinen tilasto Finlands officiella statistik Official Statistics of Finland

# General government revenue and expenditure by quarter

2010 2nd quarter

## The financial position of general government improved slightly

General government revenue grew by 3.1 per cent in the second quarter of 2010 when comparing seasonally unadjusted data with comparable data from the year before. The revenue items that grew most were taxes on production and imports, income taxes and received social contributions. Property income decreased. Respectively, general government expenditure rose by 2.9 per cent. The expenditure items that increased most were intermediate consumption, social benefits other than social transfers in kind and compensation of employees. Property expenditure diminished. The data derive from Statistics Finland's statistics on general government revenue and expenditure by quarter.



#### General government total revenue and total expenditure 2000 - 2010

General government revenue grew by EUR 0.8 billion from the respective quarter of the previous year. Correspondingly, expenditure increased by EUR 0.7 billion. On account of the rising revenue and expenditure, the financial position (net lending) of general government improved by EUR 0.1 billion from the respective quarter of the year before and stood at plus EUR 1.5 billion. The change in total revenue amounted to 1.2 per cent from the previous quarter. The change in total revenue was 0.7 per cent from the previous quarter. Social security funds and local government.

The data for the two latest years are preliminary and will become revised as annual national accounts data are revised. The trend shown in the Figures has been calculated with the Tramo/Seats method. The change in total revenue and expenditure from the previous quarter is calculated from seasonally adjusted time series. Seasonally adjusted time series always become revised against new observations irrespective of whether the original time series becomes revised or not. Further information on the seasonal adjustment method: <a href="http://www.tilastokeskus.fi/til/tramo\_seats\_en.html">http://www.tilastokeskus.fi/til/tramo\_seats\_en.html</a>. As the time series of annual accounts become revised, the time series of this set of statistics will also be revised. These data are based on the information on economic development available by 27 September 2010. The data will next be revised at the end of December 2010.

## Contents

## Tables

Appendix tables	
Appendix table 1. Change in general government revenue and expenditure 2010/2	.4
Figures	
Appendix figures	
Appendix figure 1. Social benefits other than social transfers in kind	.5
Appendix figure 2. Capital taxes	.5
Appendix figure 3. Actual social contributions	.5
Appendix figure 4. Current Taxes on Income, Wealth, etc	.6
Appendix figure 5. Value Added Type Taxes	.6
Appendix figure 6. Taxes on Production and Imports	.6

## Appendix tables

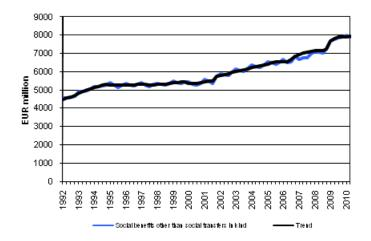
## Appendix table 1. Change in general government revenue and expenditure 2010/2

	2010/2–2009/2 Change, EUR million €	2010/2–2009/2 %	<b>2010/2–2010/1</b> % <sup>1)</sup>
Revenue, total	780	3.1	1.2
Taxes	726	5.2	
Social contributions	320	5.6	
Other revenue	-266	-4.7	
Exoenditure, total	691	2.9	0.7
Compensation of employees	164	2.6	
Interests	-36	-6.6	
Social benefits	157	1.8	
Other expenditure	406	5.0	

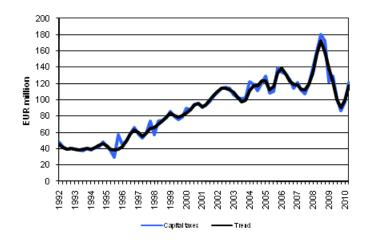
1) The change in total revenue and expenditure from the previous quarter is calculated from seasonally adjusted time series.

## Appendix figures

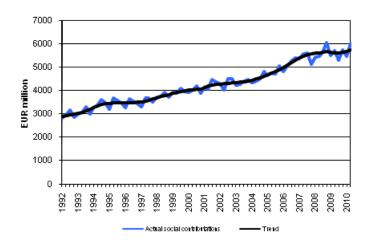
Appendix figure 1. Social benefits other than social transfers in kind

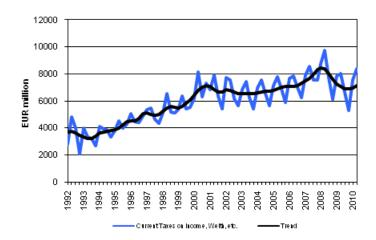


#### Appendix figure 2. Capital taxes



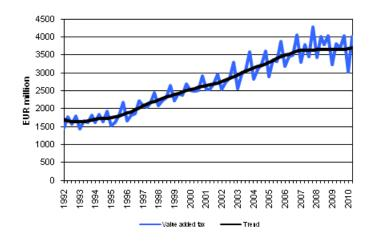
### Appendix figure 3. Actual social contributions



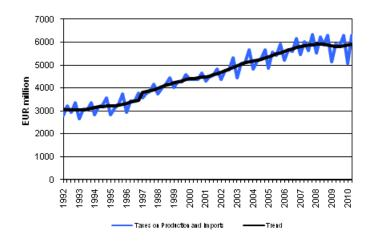


#### Appendix figure 4. Current Taxes on Income, Wealth, etc.

Appendix figure 5. Value Added Type Taxes



#### Appendix figure 6. Taxes on Production and Imports



## Statistics Finland

Suomen virallinen tilasto Finlands officiella statistik Official Statistics of Finland Government Finance 2010

## Inquiries

Jouni Pulkka (09) 1734 3532 Teuvo Laukkarinen (09) 1734 3315 Director in charge: Ari Tyrkkö rahoitus.tilinpito@tilastokeskus.fi www.stat.fi

Statistics Finland, Sales Services P.O.Box 4C 0 FI-00022 STATISTICS FINLAND Tel. +358-9-1734 2011 Fax +358-9-1734 2500 sales@stat.fi www.stat.fi ISSN 1796-0479 = Official Statistics of Finland ISSN 1797–9382 (pdf)