

Building permits

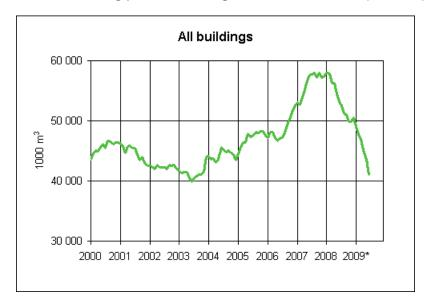
2009, June

Cubic volume of granted building permits diminished clearly in June

In June 2009, building permits were granted for a total of 4.1 million cubic metres, which is roughly one-quarter less than one year ago. Cubic volumes went down in almost all building types.

In January-June 2009, building permits were granted for a total of nearly 20 million cubic metres, which is one-quarter less than in the respective period one year earlier. Cubic volumes went down in all building types apart from agricultural buildings. Building permits were granted for just under 11,000 new dwellings, which is good one-quarter less than in January to June 2008.

Granted building permits, moving variable annual sum (1000 m3)



*=Prelimany figures

These data derive from the preliminary data of Statistics Finland's statistics on building permits, which are based on notifications submitted by municipal building supervision authorities about building projects subject to building permits.

Contents

Appendix tables	
1. Building permits (1000 m3)	3
2. Building permits for dwellings (No.)	3
3. Building permits by region	
Figures	
1. Granted building permits for dwellings, variable annual sum (1000 No.)	
2. Granted building permits for commercial buildings, variable annual sum (1000 m3)	
3. Granted building permits for office buildings, variable annual sum (1000 m3)	5
4. Granted building permits for industrial buildings, variable annual sum (1000 m3)	
5. Granted building permits for warehouses, variable annual sum (1000 m ³)	6
6. Granted building permits for agricultural buildings, variable annual sum (1000 m3)	

Appendix tables

1. Building permits (1000 m3)

Building type	6/2009*	Annual	1-6/2009*	Annual	Variable annual	Annual
		change%		change%	sum*	change%
All buildings	4076	-24	19820	-25	41016	-18
Residential buildings	939	-28	4308	-36	8668	-31
Free-time residential buildings	143	-2	519	-26	1188	-14
Commercial and office buildings	734	-29	4562	-6	8440	-18
Public service buildings	256	-38	1461	-11	2629	-5
Industrial and warehouse buildings	1171	-23	4338	-48	11406	-29
Agricultural buildings	438	-24	3269	33	5860	45
Other buildings	395	2	1363	-18	2824	-9

2. Building permits for dwellings (No.)

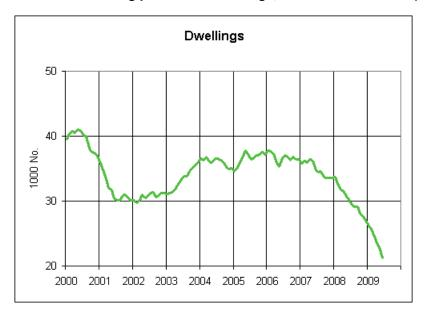
Building type	6/2009*	Annual	1-6/2009*	Annual	Variable annual	Annual
		change%		change%	sum*	change%
All buildings	2209	-23	10754	-29	21211	-26
Detached houses	1052	-18	3873	-40	8267	-33
Attached houses	209	-46	789	-61	2121	-43
Blocks of flats	780	-33	5614	-13	10021	-18
Other than residential	168	460	478	157	802	117
buildings						

3. Building permits by region

Region	Volume (1000m3)				Free time residential buildings (No.)		
	1-6/2009*	1-6/2008	1-6/2009*	1-6/2008	1-6/2009*	1-6/2008	
All regions	19820	29353	10754	16604	2586	3542	
Continental Finland	19723	29117	10679	16443	2544	3487	
Uusimaa	5474	6790	4048	5194	111	192	
Metropolitan area	3797	4742	3345	3900	8	9	
Itä-Uusimaa	217	572	111	271	49	58	
Varsinais-Suomi	1870	2538	750	1516	232	339	
Satakunta	618	1010	273	421	115	108	
Kanta-Häme	497	1359	270	522	64	111	
Pirkanmaa	1820	2519	864	1681	176	225	
Päijät-Häme	627	893	409	702	123	137	
Kymenlaakso	728	1102	210	246	96	119	
South Karelia	415	584	181	322	104	142	
Etelä-Savo	421	656	146	293	214	369	
Pohjois-Savo	852	1509	396	580	135	211	
North Karelia	552	672	320	457	110	139	
Central Finland	873	1359	709	758	192	240	
South Ostrobothnia	1154	1810	352	681	62	85	
Ostrobothnia	1241	1264	365	428	135	158	
Central	257	509	120	165	28	51	
Ostrobothnia							
North Ostrobothnia	1179	2380	830	1571	188	237	
Kainuu	228	753	88	149	104	123	
Lapland	699	838	237	486	306	443	
Åland	97	236	75	161	42	55	

Figures

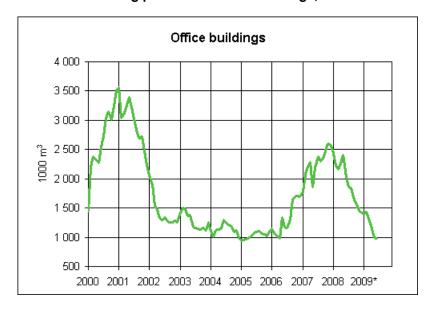
1. Granted building permits for dwellings, variable annual sum (1000 No.)



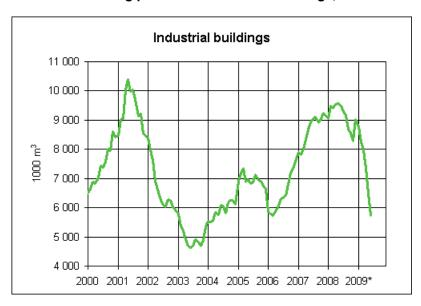
2. Granted building permits for commercial buildings, variable annual sum (1000 m3)



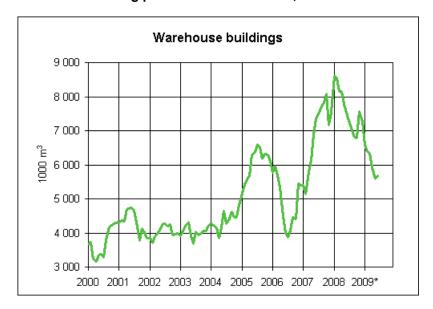
3. Granted building permits for office buildings, variable annual sum (1000 m3)



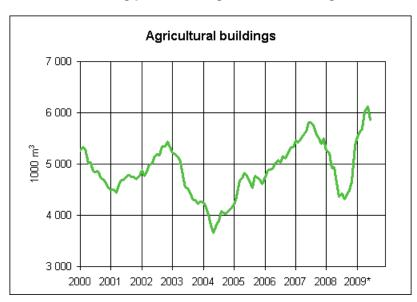
4. Granted building permits for industrial buildings, variable annual sum (1000 m3)



5. Granted building permits for warehouses, variable annual sum (1000 m3)



6. Granted building permits for agricultural buildings, variable annual sum (1000 m3)





Suomen virallinen tilasto Finlands officiella statistik Official Statistics of Finland Construction 2009

Inquiries

Paula Salminen Kaj Isaksson Director in charge: Hannele Orjala (09) 1734 2234 (09) 1734 3633

Sähköpostiosoite

www.stat.fi