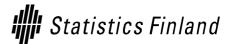
## Statistical News



Not to be released before 31 May 2004

(8.00 am Finnish time)

2004:114

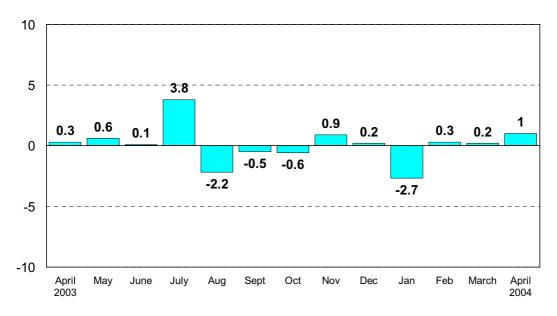
Inquiries: Mr Kari Rautio +358 9 1734 2479, kari.rautio@stat.fi

Director in charge: Mr Ilkka Hyppönen

### Industrial output grew by one per cent from March to April

According to Statistics Finland, seasonally adjusted industrial output was one per cent higher in April than in March 2004. Industrial output has shown slight growth in the last three months.

### Seasonally adjusted change from previous month in the volume of industrial output, %

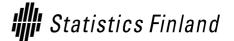


#### Industrial output grew by 0.7 per cent this April from April 2003

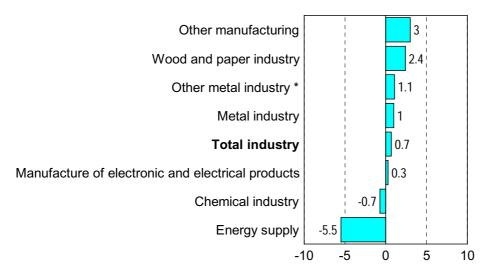
In April 2004, seasonally adjusted industrial output grew by 0.7 per cent from April 2003. Output increased most, 3 per cent, in other manufacturing. In the wood and paper industry, output went up by good 2 per cent. Output declined most, 5.5 per cent, in energy supply. Output in the chemical industry was just short of one per cent lower than in April 2003.

Public Relations, FIN-00022 Statistics Finland • Tel.: +358 9 1734 2531 • Fax: +358 9 1734 2354 • E-mail: viestinta@stat.fi • www.stat.fi

# Statistical News

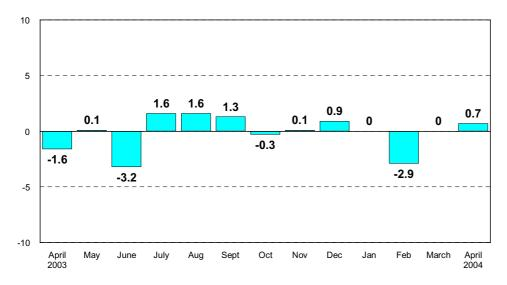


#### Seasonally adjusted change in the volume of industrial output 04/2003-04/2004, %



<sup>\*</sup>Metal industry excl. manufacture of electronic and electrical products

## Seasonally adjusted change in the volume of industrial output from the corresponding time period of the previous year, %



Capacity utilisation rate in manufacturing was almost 84 per cent in April 2004, which is good one percentage point higher than in April 2003. In the pulp and paper industry capacity utilisation rate was 93 per cent, in the metal industry 84 per cent and in the chemical industry 80 per cent. Capacity utilisation rate in other manufacturing was 78 per cent.

Revised data for April will be published on 30 June 2004 at 8 am in connection with the industrial output data for May. Because of the method used, seasonally adjusted figures for previous months may change even if the original figures do not become revised.

Source: Volume Index of Industrial Output 2004, April. Statistics Finland StatFin statistical service at: <u>statfin.stat.fi</u>